

Fax Back to: 0121 624 5004 or Scan & Email to: sales@flairwindows.com



Order Form Windows

Location										
Viewed from outside										
Colour										
Glazed	Yes 🗆	No 🗆	Yes 🗌	No 🗆	Yes 🗌	No 🗆	Yes 🗆	No 🗆	Yes 🗆	No 🗆
Glass Type										
Obscure Glass										
Width		mm		mm		mm		mm		mm
Depth inc Cill		mm		mm		mm		mm		mm
Transon if not 400mm		mm		mm		mm		mm		mm
Cill Type 1	150 🗆	180□	150 🗆	180□	150 🔲	180□	150 🔲	180□	150 🗆	180□
Cill Type 2	Stub 🔲		Stub 🔲		Stub 🔲		Stub 🔲		Stub 🔲	
Concealed Drainage	Yes 🗌	No 🗌	Yes 🗌	No 🗆	Yes 🔲	No 🗌	Yes 🗌	No 🗆	Yes 🔲	No 🗆
Face Drainage	Yes 🗆	No 🗆	Yes 🗌	No 🗆	Yes 🗌	No 🗆	Yes 🗆	No □	Yes 🔲	No 🗆
Frame Ext 15mm	T L] R 🗆	T L	_ R _	T L	_ R _	T L	_ R _	T L	R
Frame Ext 25mm	T L] R 🗆	T L	_ R	T L	_ R _	T L	_ R _	T L	R
Trickle Vents	Yes 🗆	No□	Yes 🗌	No □	Yes 🗌	No 🗌	Yes □	No □	Yes □	No 🗆
Handle Colour										
Fire Escape Hinge	Yes 🗆	No□	Yes 🗌	No 🗆	Yes 🗌	No 🗌	Yes □	No □	Yes □	No 🗆
Leaded	Yes 🗆	No 🗌	Yes 🗆	No 🗌	Yes 🗆	No 🗌	Yes □	No □	Yes 🔲	No 🗆
Georgian Bar	Yes 🗆	No 🗌	Yes 🗌	No 🗆	Yes 🗆	No 🗌	Yes □	No □	Yes 🔲	No 🗆
Astro Bar	Yes□	No 🗌	Yes 🗆	No 🗆	Yes 🗆	No 🗆	Yes 🗆	No 🗌	Yes 🔲	No 🗆
Spacer Bar Colour										
Energy Rating	АП	СП	АП	СП	АП	СП	АП	СП	АП	СП



Fax Back to: 0121 624 5004 or

Scan & Email to: sales@flairwindows.com



Order Form DOOTS

Location									
Viewed from outside									
Colour									
Glazed	Yes 🗌	No 🗆	Yes 🗌	No 🗌	Yes 🗌	No 🗆	Yes 🗌	No 🗆	
Glass Type									
Obscure Glass									
Panel Style									
Width		mm		mm		mm		mm	
Height inc Cill		mm		mm		mm		mm	
Cill Type	150 🔲	180□	150 🗆	180□	150 🗆	180□	150 🔲	180□	
Frame Ext 15mm	T L	_ R _	T L	□ R□	T L	□ R□	T L	□ R□	
Frame Ext 25mm	T L	_ R _	T L	□ R□	T L	□R□	T L	\square R \square	
Threshold	Standard [Low Aluminium	Standard [Low [Standard [Low	Standard	Low	
Handle Colour									
Double Handles (french)	Yes 🗆	No □	Yes 🗆	No □	Yes 🗌	No 🗆	Yes 🗌	No 🗆	
Concealed Drainage	Yes 🔲	No □	Yes 🔲	No □	Yes 🗌	No 🗌	Yes □	No 🗆	
Face Drainage	Yes 🗆	No 🗆	Yes 🗆	No 🗌	Yes 🗌	No 🗆	Yes 🔲	No 🗆	
Trickle Vents	Yes 🗌	No□	Yes 🔲	No 🗆	Yes 🗌	No 🗆	Yes 🗌	No 🗆	
Spacer Bar Col									
Energy Rating	А	СП	А	СП	A 🗆	СП	Α□	СП	
Door Open	Out 🔲	In 🔲	Out 🔲	In 🔲	Out 🔲	In 🔲	Out 🔲	In 🔲	



Company
Contact Name
Delivery Address

Post Code

Mobile Email Fax

Telephone Number

Customer Ref Quote No. Quoted By

Delivery Required

For office use only

Total Cost Ex VAT

Date Required

Quoted By Quoted Ref Yes 🗌

No □

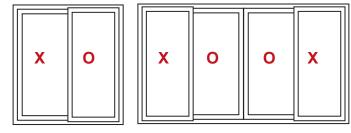
Fax Back to: 0121 624 5004 or

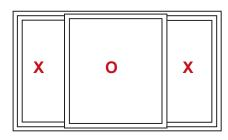
Scan & Email to: sales@flairwindows.com

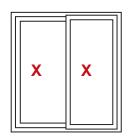


			Order Form Patio Doors
	Colour		X = SLIDER O = FIXED
	Width	mm	please indicate on drawings above
	Height inc Cill	mm	picase maicate on drawings above
٦	Frame Ext 15mm	T L R	e.g.
┪	Framo Ext 25mm	TO LO PO	

Colour	
Width	mm
Height inc Cill	mm
Frame Ext 15mm	T
Frame Ext 25mm	T
Frame Ext 50mm	T L R
Glazed	Yes □ No □
Glass Type	
Obscure Glass	Yes □ No □
Midrail Required	Yes No No
Midrail Position	mm
Letterbox Required	Yes □ No □
Letterbox Colour	
Trickle Vents Required	Yes □ No □
Trickle Vents Position	mm
Frame Drainage	None ☐ Concealed ☐
Energy Rating	A C C
Handle Colour	
Other info	









Fax Back to: 0121 624 5004 or

Scan & Email to: sales@flairwindows.com



Order Form Bi-Fold Doors

Company				
Contact Name				
Delivery Address				
Post Code				
elephone Number		System		Example 321 =
/lobile		Colour		3 sections
mail		Width	mm	2 folding
ax		Height inc Cill	mm	1 opening
		Frame Ext 15mm	T L R	
		Frame Ext 25mm	T L R	System 321 System 431 System 550
Customer Ref		Glazed	Yes No No	
Quote No.		Glass Type		
Quoted By		Obscure Glass	Yes No No	2 folding sashes 3 folding sashes 5 folding sashes
		Threshold	Standard ☐ Low ☐	1 main opening sash 1 main opening sash 0 main opening sash
Delivery Required	Yes □ No □	Cill Type	150 180	
Date Required		Opening	Out In I	
		Trickle Vents Required	Yes ☐ No ☐	System 651 System 743
or office use only		Trickle Vents Position		
Quoted By		Frame Drainage	None ☐ Concealed ☐	
Quoted Ref		Energy Rating	A _ C _	5 folding sashes 4+3 folding sashes
		Handle Colour		1 main opening sash O main opening sash O main opening sash
otal Cost Ex VAT	£	Other info		



Fax Back to: 0121 624 5004 or

Scan & Email to: sales@flairwindows.com

mm mm mm

mm mm mm

mm



Order Form Conservatories

Company		Roof Only Option	Yes ☐ No ☐
Contact Name		Style	
Delivery Address		Colour	White
Post Code		Front Elevation	mm
Telephone Number		Right Gable Elevati	on mm
Mobile		Left Gable Elevatio	n mm
Email Fax		Glass Roof Options	Clear Clear Activ
		Polycarbonate Roo Options (35mm)	
Customer Ref		Frame Height F	mm
Quote No.		Frame Height L	mm
Quoted By		Frame Height R	mm
		Glass Type	
Delivery Required	Yes ☐ No ☐	Transon Drop	mm
Date Required		Number of Vents	
		French Doors	Yes □ No □
For office use only		Single Door	Yes □ No □
Quoted By		Patio Door	Yes □ No □
Quoted Ref		Door Handle Colou	r White Brass Chrome
		Window Handle Co	Iour White ☐ Brass ☐ Chrome ☐
Total Cost Ex VAT	£	Tie Bar Required	Yes No No
		CAD Required	Yes ☐ No ☐

Plan	View							Fror	nt					
Left					mm			Righ	nt			mr	n	
NB	All [)ra	win	gs v	viev	ved	fror	n Oı	utsid	de				
IV	otes													



Fax Back to: 0121 624 5004 or Scan & Email to: sales@flairwindows.com



Order Form Composite Door

Location				
Viewed from outside				
Door Style				
Door Colour Outside				
Door Colour Inside				
Frame Colour Outside				
Frame Colour Inside				
Width	mm	mm	mm	mm
Height inc Cill	mm	mm	mm	mm
Glazed	Yes No No	Yes ☐ No ☐	Yes No No	Yes No No
Glass Design				
Obscure Glass				
Cill Type	150 180	150 🔲 180 🖂	150 180	150 180
Frame Ext 15mm	T L R	T L R	T L R	T L R
Frame Ext 25mm	T L R	T L R	T L R	T L R
Threshold Type				
Handle Colour				
Hinge Colour				
Knocker Style and Colour				
Letterbox Colour				
Door Open	Out In I	Out In	Out In	Out In
Locking Type				